

PRE-ADJUSTABLE AUTOMATIC FILLING UNIT

553 SERIES





The central heating system: the heart of the entire system



FUNCTION AND FEATURES

Maintains the system pressure stable at a set The unit is fitted with a manual shut-off cock value, automatically topping up with water as in the lower part that allows the system supply to be closed, maintaining the required. selected setting value. Complete with inlet strainer, shut-off cock To be installed on the water inlet pipe in closed circuit heating systems. and check valve. During the filling or topping-up phase, the Available in a version with or without water supply will stop when the setting pressure gauge. pressure is reached.



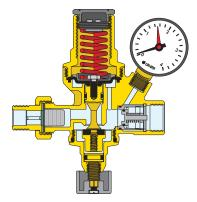


CODE	CONNECTION	
553 040	1/2"	with 1/4" F pressure gauge connection
553 140	1/2"	with pressure gauge

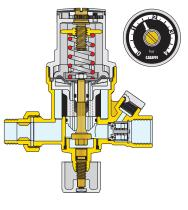
CODE	CONNECTION	
553 540	1/2"	with 1/4" F pressure gauge connection
553 640	1/2"	with pressure gauge

PERFORMANCE

SETTING PRESSURE RANGE	0,3–4 bar	SETTING PRESSURE RANGE	0,2–4 bar
INLET Pmax	16 bar	INLET Pmax	16 bar
WORKING Tmax	70°C	WORKING Tmax	65°C

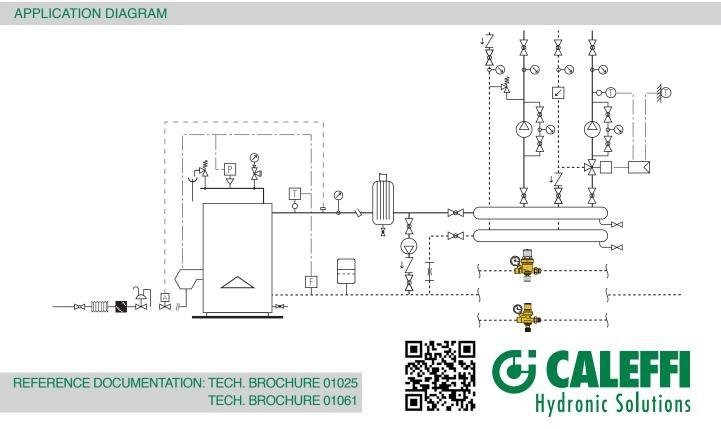


Regulation is performed by means of the regulator inside the top cover; turning the regulator clockwise or anti-clockwise respectively increases or decreases the pressure at which the unit operates.



This model is equipped with a pressure regulation indicator that facilitates setting operations.

The cartridge containing the operation mechanisms, protected by a strainer having a large surface area, is removable. This feature makes it possible to perform inspections, internal cleaning operations and, if necessary, cartridge replacement in an extremely simple and functional manner.



WE RESERVE THE RIGHT TO MAKE CHANGES AND IMPROVEMENTS TO THE PRODUCTS AND RELATED DATA IN THIS PUBLICATION, AT ANY TIME AND WITHOUT PRIOR NOTICE. Caleffi S.p.A. S.R. 229 n. 25 · 28010 Fontaneto d'Agogna (NO) · Italy Tel. +39 0322 8491 · Fax +39 0322 863723 info@caleffi.com · www.caleffi.com · © Copyright 2015 Caleffi