Couplings for polyethylene pipe

series DECA





Function

DECA couplings, which are supplied in brass for diameters up to 63 mm and in cast iron for larger sizes, are used for connecting polyethylene piping.

As proof of the high standard of quality, the threaded DECA connections (up to \varnothing 63) have DVGW and SVGW approval, which means that they are approved for use in Germany and Switzerland.





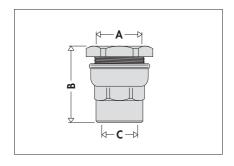
Product range

Series 860 Female coupling in brass Series 860 Female coupling in cast iron	Sizes Ø 20x1/2", Ø 21x1/2", Ø 25x3/4	', Ø 27x3/4", Ø 25x1", Ø 32x1", Ø 34x1", Ø 40x1 1/4", Ø 50x1 1/2", Ø 63x2" Sizes Ø 75x2 1/2", Ø 90x3", Ø 110x4"
Series 861 Male coupling in brass	Sizes Ø 20x1/2", Ø 21x1/2", Ø 25x3/4	', Ø 27x3/4", Ø 25x1", Ø 32x1", Ø 34x1", Ø 40x1 1/4", Ø 50x1 1/2", Ø 63x2"
Series 861 Male coupling in cast iron		Sizes Ø 75x2 1/2", Ø 90x3", Ø 110x4"
Series 862 Male reduced coupling in brass		_Sizes Ø 20x3/8", Ø 25x1/2", Ø 32x3/4", Ø 40x1", Ø 50x1 1/4", Ø 63x1 1/2"
Series 863 Sleeve coupling in brass		Sizes Ø 20, Ø 21, Ø 25, Ø 27, Ø 32, Ø 34, Ø 40, Ø 50, Ø 63
Series 863 Sleeve coupling in cast iron		Sizes Ø 75, Ø 90, Ø 110, Ø 125
Series 864 Tee coupling in brass		Sizes Ø 20, Ø 21, Ø 25, Ø 27, Ø 32, Ø 34, Ø 40, Ø 50, Ø 63
Series 865 Reduced male-female tee coupling	ng, in brass	Sizes Ø 20x1/2"Mx3/8"F, Ø 25x3/4"Mx1/2"F, Ø 32x1"Mx3/4"F,
		Ø 40x1 1/4"Mx1"F, Ø 50x1 1/2"Mx1 1/4"F, Ø 63x2"Mx1 1/2"F
Series 866 Elbow coupling in brass		Sizes Ø 20, Ø 25, Ø 32, Ø 40, Ø 50, Ø 63
Series 867 Male elbow coupling in brass		Sizes Ø 20x1/2", Ø 25x3/4", Ø 32x1", Ø 40x1 1/4", Ø 50x1 1/2", Ø 63x2"
Series 868 Female elbow coupling in brass		Sizes Ø 20x1/2", Ø 25x3/4", Ø 32x1", Ø 40x1 1/4", Ø 50x1 1/2", Ø 63x2"
Series 869 Female elbow coupling with wall	fixing in brass	Sizes Ø 20x1/2", Ø 25x1/2", Ø 25x3/4"
Series 870 Sleeve coupling for repairs		Sizes Ø 25, Ø 32, Ø 40, Ø 50
Series 871 Female coupling with ball valve		Sizes Ø 25x1/2", Ø 32x3/4"
Series 875 Female reduced coupling in bras	S	Sizes Ø 25x1/2", Ø 32x3/4", Ø 40x1"
Series 876 Female union coupling in brass_		Sizes Ø 25x1/2", Ø 32x3/4", Ø 40x1"
Series 888 Flanged coupling PN 10 in cast i	ron	Sizes Ø 75xDN 65, Ø 90xDN 80, Ø 110xDN100, Ø 125xDN 100

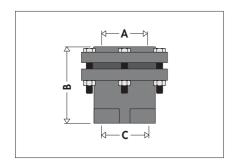
Technical specification

	Brass couplings	Cast iron coupling
Materials Body: Lock nut: Seal: Bolts and nuts:	Brass EN 12165 CW617N Brass EN 12165 CW617N NBR //	GG 25 GG 25 NBR Stainless steel
Performance Max working pressure: Max working temperature: Medium:	16 bar 40°C Water	10 bar 40°C Water
Connections:	See product range	See product range

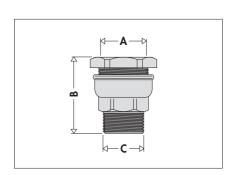
Dimensions



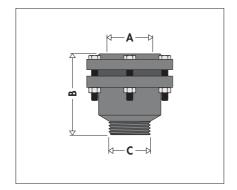
Code	Α	В	С
860 420	Ø 20	47,5	1/2"
860 421	Ø 21	47,5	1/2"
860 525	Ø 25	49,5	3/4"
860 527	Ø 27	49,5	3/4"
860 625	Ø 25	56	1"
860 632	Ø 32	56	1"
860 634	Ø 34	56	1"
860 740	Ø 40	64,5	1 1/4"
860 850	Ø 50	66,5	1 1/2"
860 963	Ø 63	74,5	2"



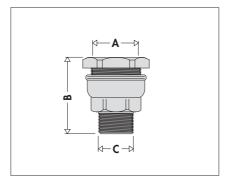
Code	Α	В	С
860 075	Ø 75	120	2 1/2"
860 090	Ø 90	120	3"
860 110	Ø 110	125	4"



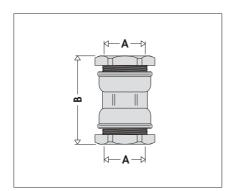
Code	Α	В	С
861 420	Ø 20	50,5	1/2"
861 421	Ø 21	46	1/2"
861 525	Ø 25	53	3/4"
861 527	Ø 27	49	3/4"
861 625	Ø 25	59,5	1 "
861 632	Ø 32	59,5	1 "
861 634	Ø 34	55	1 "
861 740	Ø 40	69	1 1/4"
861 850	Ø 50	72,5	1 1/2"
861 963	Ø 63	79,5	2"



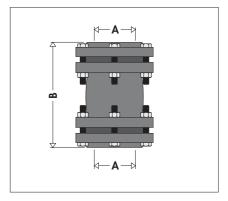
Code	Α	В	С
861 075	Ø 75	130	2 1/2"
861090	Ø 90	130	3″
861 110	Ø 110	140	4"



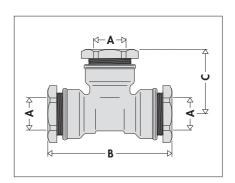
Code	Α	В	С
862 320	Ø 20	47	3/8"
862 425	Ø 25	51,5	1/2"
862 532	Ø 32	56,5	3/4"
862 640	Ø 40	67	1 "
862 750	Ø 50	72	1 1/4"
862 863	Ø 63	75,5	1 1/2"



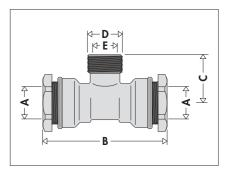
Code	Α	В
863 020	Ø 20	66,5
863 021	Ø 21	66,5
863 025	Ø 25	68,5
863 027	Ø 27	68,5
863 032	Ø 32	76,5
863 034	Ø 34	76,5
863 040	Ø 40	89
863 050	Ø 50	95
863 063	Ø 63	101,5



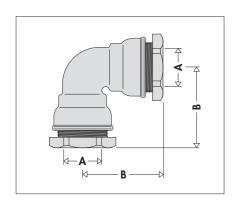
Code	Α	В
863 075	Ø 75	180
863 090	Ø 90	180
863110	Ø 110	190
863 125	Ø 125	205



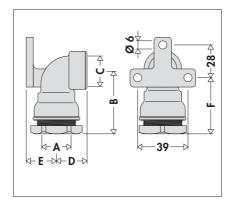
Code	Α	В	С
864 420	Ø 20	87	46
864 421	Ø 21	87	46
864 525	Ø 25	93	49
864 627	Ø 27	93	49
864 632	Ø 32	108	56,5
864 634	Ø 34	108	56,5
864 740	Ø 40	129	66,5
864 850	Ø 50	145	75
864 963	Ø 63	155	84
			•



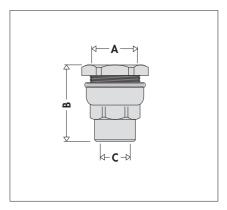
Code	Α	В	С	D	Е
865 020	Ø 20	87	31,5	1/2"	3/8"
865 025	Ø 25	93	37	3/4"	1/2"
865 032	Ø 32	108	41	1"	3/4"
865 040	Ø 40	129	49	1 1/4"	1"
865 050	Ø 50	145	56	1 1/2"	1 1/4"
865 063	Ø 63	155	68	2"	1 1/2"



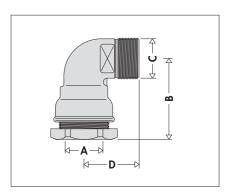
Code	Α	В
866 020	Ø 20	48,5
866 025	Ø 25	53,5
866 032	Ø 32	60,5
866 040	Ø 40	73,5
866 050	Ø 50	80,5
866 063	Ø 63	91,5



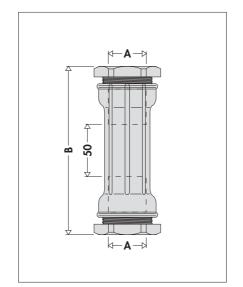
Code	Α	В	С	D	E	F
869 420	Ø 20	48,5	1/2"	25	20	41,5
869 425	Ø 25	53,5	1/2"	26	25	46,5
869 525	Ø 25	53,5	3/4"	26	25	46,5



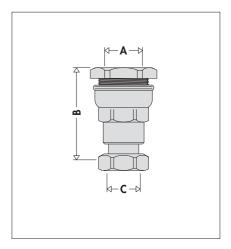
Code	Α	В	С
875 425	Ø 25	49	1/2"
875 532	Ø 32	55	3/4"
875 640	Ø 40	66	1"



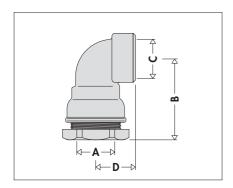
Code	Α	В	С	D
867 020	Ø 20	37	1/2"	30,5
867 025	Ø 25	42	3/4"	37,5
867 032	Ø 32	48	1"	43
867 040	Ø 40	58	1 1/4"	51,5
867 050	Ø 50	64	1 1/2"	57
867 063	Ø 63	74	2"	69,5



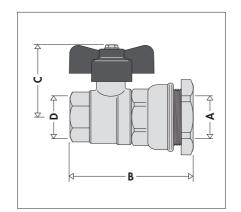
Code	Α	В
870 025	Ø 25	125
870 032	Ø 32	127
870 040	Ø 40	138
870 050	Ø 50	143



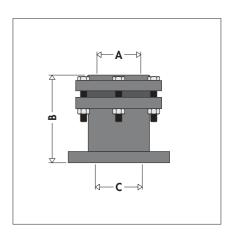
Code	Α	В	С
876 520	Ø 20	59,5	3/4"
876 525	Ø 25	61	3/4"
876 625	Ø 25	64,5	1 "
876 632	Ø 32	70	1"



Code	Α	В	С	D
868 020	Ø 20	48,5	1/2"	26,5
868 025	Ø 25	53,5	3/4"	28
868 032	Ø 32	60,5	1"	32
868 040	Ø 40	73,5	1 1/4"	38
868 050	Ø 50	80,5	1 1/2"	42,5
868 063	Ø 63	91,5	2"	67



Code	Α	В	С	D
871 425	Ø 25	73	49	1/2"
871 532	Ø 32	79	52	3/4"

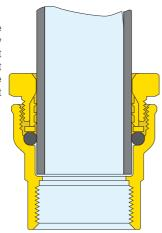


Code	Α	В	С
888 075	Ø 75	145	DN 65
888 090	Ø 90	135	DN 80
888110	Ø 110	135	DN 100
888 125	Ø 125	135	DN 100

Constructional details

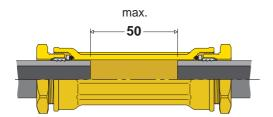
Ease of use

DECA series polyethylene pipe couplings are extremely practical, as they do not have to be taken apart when connecting to the piping (see example at foot of page).



Repair joints

Series 870 sleeve coupling allows piping connections to be made with a maximum space between ends of 50 mm. Thanks to the absence of internal ledges, the pipe can slide freely.



Strength

Caleffi DECA couplings are not affected by frost, as any deformations are absorbed by the pipe itself. In addition, in the case of ground movement or excessive loads in the connection area, there is no risk of breakage or disconnection.

Accessories

Series 886 reducer





Code	
886 022	from Ø 25 to Ø 20
886 032	from Ø 32 to Ø 25
886 043	from Ø 40 to Ø 32
886 054	from Ø 50 to Ø 40
886 065	from Ø 63 to Ø 50

Series 887 pipe stiffener



Series PN 10	887 120	Ø 20 x 2
	887 223	Ø 25 x 2,3
	887 330	Ø 32 x 3
	887 437	Ø 40 x 3,7
	887 546	Ø 50 x 4,6
	887 658	Ø 63 x 5,8

For REHAU	887 128	Ø 20 x 2,8
pipes	887 235	Ø 25 x 3.5

Preparation of the pipe







Cut at 90°



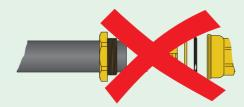
Remove any external burrs

Instructions for the correct assembly of couplings





Insert the pipe into the coupling with the nut slackened.





Dismantle the coupling and slide the various components onto the pipe.

SPECIFICATION SUMMARIES

Series 860

Female coupling for polyethylene pipe. Connections \emptyset 20 x 1/2" F (from \emptyset 20 x 1/2" F to \emptyset 63 x 2" F). Brass body. NBR O-Ring seal. Maximum working pressure 16 bar. Maximum working temperature 40°C. For use with water.

Series 860

Female coupling for polyethylene pipe. Connections Ø 75 x 2 1/2" F (from Ø 75 x 2 1/2" F to Ø 110 x 4" F). Body in GG 25 cast iron. Polyacetal resin ring. NBR seal. Stainless steel bolts and nuts. Maximum working pressure 10 bar. Maximum working temperature 40°C. For use with water.

Series 861

Male coupling for polyethylene pipe. Connections \emptyset 20 x 1/2" M (from \emptyset 20 x 1/2" M to \emptyset 63 x 2" M). Brass body. NBR O-Ring seal. Maximum working pressure 16 bar. Maximum working temperature 40°C. For use with water.

Series 861

Male coupling for polyethylene pipe. Connections Ø 75 x 2 1/2" M (from Ø 75 x 2 1/2" M to Ø 110 x 4" M). Body in GG 25 cast iron. Polyacetal resin ring. NBR seal. Stainless steel bolts and nuts. Maximum working pressure 10 bar. Maximum working temperature 40°C. For use with water.

Series 862

Male reduced coupling for polyethylene pipe. Connections \emptyset 20 x 3/8" M (from \emptyset 20 x 3/8" M to \emptyset 63 x 1 1/2" M). Brass body. NBR O-Ring seal. Maximum working pressure 16 bar. Maximum working temperature 40°C. For use with water.

Series 863

Sleeve coupling for polyethylene pipe. Connections Ø 20 (from Ø 20 to Ø 63). Brass body. NBR O-Ring seal. Maximum working pressure 16 bar. Maximum working temperature 40°C. For use with water.

Series 863

Sleeve coupling for polyethylene pipe. Connections Ø 75 (from Ø 75 to Ø 125). Body in GG 25 cast iron. Polyacetal resin ring. NBR seal. Stainless steel bolts and nuts. Maximum working pressure 10 bar. Maximum working temperature 40°C. For use with water.

Series 864

Tee coupling for polyethylene pipe. Connections Ø 20 (from Ø 20 to Ø 63). Brass body. NBR O-Ring seal. Maximum working pressure 16 bar. Maximum working temperature 40°C. For use with water.

Series 865

Reduced male-female tee coupling, for polyethylene pipe. Connections \emptyset 20 x 1/2" M x 3/8" F (from \emptyset 20 x 1/2" M x 3/8" F to \emptyset 63 x 2" M x 1 1/2" F). Brass body. NBR O-Ring seal. Maximum working pressure 16 bar. Maximum working temperature 40°C. For use with water.

Series 866

Elbow coupling for polyethylene pipe. Connections Ø 20 (from Ø 20 to Ø 63). Brass body. NBR O-Ring seal. Maximum working pressure 16 bar. Maximum working temperature 40°C. For use with water.

Series 867

Male elbow coupling for polyethylene pipe. Connections \emptyset 20 x 1/2" M (from \emptyset 20 x 1/2" M to \emptyset 63 x 2" M). Brass body. NBR O-Ring seal. Maximum working pressure 16 bar. Maximum working temperature 40°C. For use with water.

SPECIFICATION SUMMARIES

Series 868

Female elbow coupling for polyethylene pipe. Connections Ø 20 x 1/2" F (from Ø 20 x 1/2" F to Ø 63 x 2" F). Brass body. NBR O-Ring seal. Maximum working pressure 16 bar. Maximum working temperature 40°C. For use with water.

Series 869

Female elbow coupling, with wall fixing, for polyethylene pipe. Connections Ø 20 x 1/2" F (from Ø 20 x 1/2" F to Ø 25 x 3/4" F). Brass body. NBR O-Ring seal. Maximum working pressure 16 bar. Maximum working temperature 40° C. For use with water.

Series 870

Sleeve coupling, for repairs, for polyethylene pipe. Connections Ø 25 (from Ø 25 to Ø 50). Brass body. NBR O-Ring seal. Maximum working pressure 16 bar. Maximum working temperature 40°C. Maximum space between the ends of the pipes to be joined 50 mm. For use with water.

Series 871

Female coupling with ball valve, for polyethylene pipe. Connections \emptyset 25 x 1/2" F (\emptyset 25 x 1/2" F and \emptyset 32 x 3/4" F). Brass body. NBR O-Ring seal. Maximum working pressure 16 bar. Maximum working temperature 40°C. For use with water.

Series 875

Female reduced coupling for polyethylene pipe. Connections \emptyset 25 x 1/2" F (from \emptyset 25 x 1/2" F to \emptyset 40 x 1" F). Brass body. NBR O-Ring seal. Maximum working pressure 16 bar. Maximum working temperature 40°C. For use with water.

Series 876

Female union coupling for polyethylene pipe. Connections Ø 20 x 3/4" F (from Ø 20 x 3/4" F to Ø 32 x 1" F). Brass body. NBR O-Ring seal. Maximum working pressure 16 bar. Maximum working temperature 40°C. For use with water.

Series 888

Flanged coupling PN 10 for polyethylene pipe. Connections Ø 75 x DN 65 (from Ø 75 x DN 65 to Ø 125 x DN 125). Body in GG 25 cast iron. Polyacetal resin ring. NBR seal. Stainless steel bolts and nuts. Maximum working pressure 10 bar. Maximum working temperature 40°C. For use with water.

Series 886

Coupling reducer for polyethylene pipe from Ø 25 to Ø 20 (available: reducers from Ø 25 to Ø 20 up to Ø 63 to Ø 50).

We reserve the right to change our products and their relevant technical data, contained in this publication, at any time and without prior notice.

